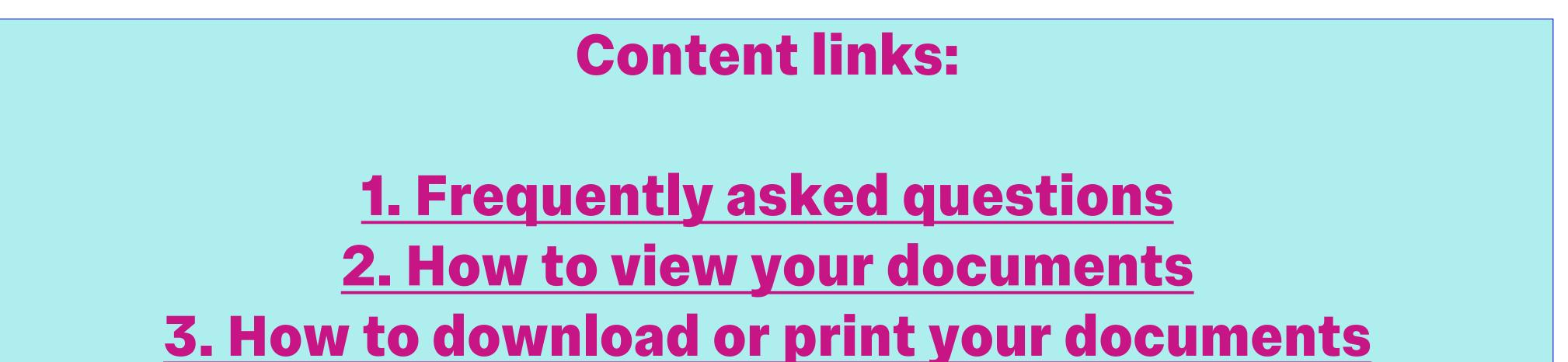
Quick Reference Guide for Students

Accessing your official documents

This document is aimed at students currently enrolled at Imperial College London.

It will guide you through the process to access your official college documents, such as letters, transcripts, and certificates, or share a document with a third party.



4. How to report an issue with your document

5. How to share your documents

Frequently Asked Questions:

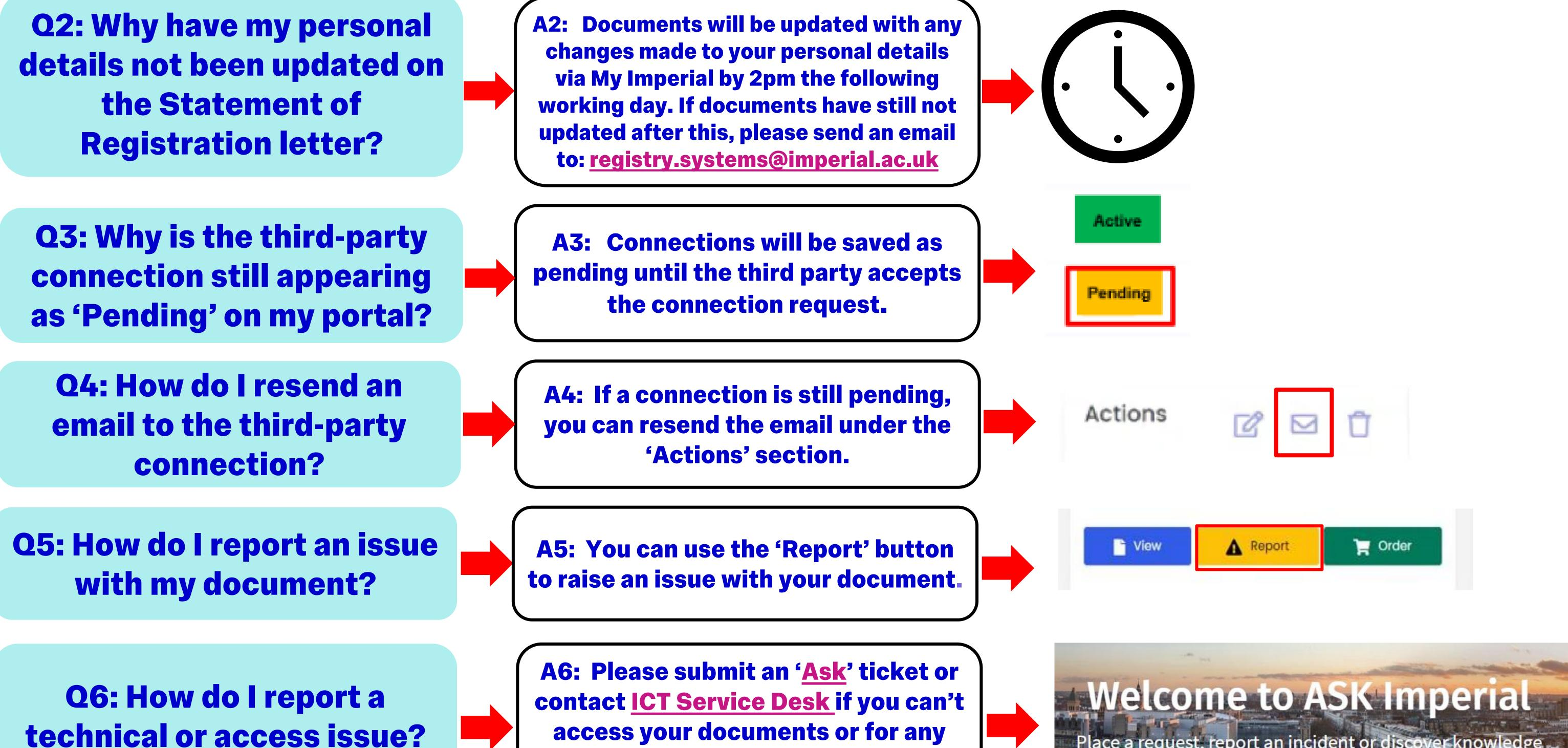
Q1: How can I see my award transcript?

Q2: Why have my personal the Statement of

A1: Award documents open by default on the Certificate. Use the dropdown above the document to select the transcript or cover letter.

changes made to your personal details via My Imperial by 2pm the following working day. If documents have still not updated after this, please send an email

	E-CERT Certificate · Clinical Medicin	e Research (National Heart and Lung Institute))	~
	E-CERT Certificate Clinical Medicin	e Research (National Heart and Lung Institute))	
	E-DIPSUP Diploma Supplement Cli	nical Medicine Research (National Heart and Lung Institute))	
	E-TRANS Transcript - Clinical Medici	ne Research (National Heart and Lung Institute))	
h			




Place a request, report an incident or discover knowledge

other technical issue.



Q7: Where do I go for more information?

A7: Please access this link for more information.



Quick Reference Guide for Students

Accessing your official documents

This document is aimed at students currently enrolled at Imperial College London.

It will guide you through the process to access your official college documents, such as letters, transcripts, and certificates, or share a document with a third party.

How to view your documents:

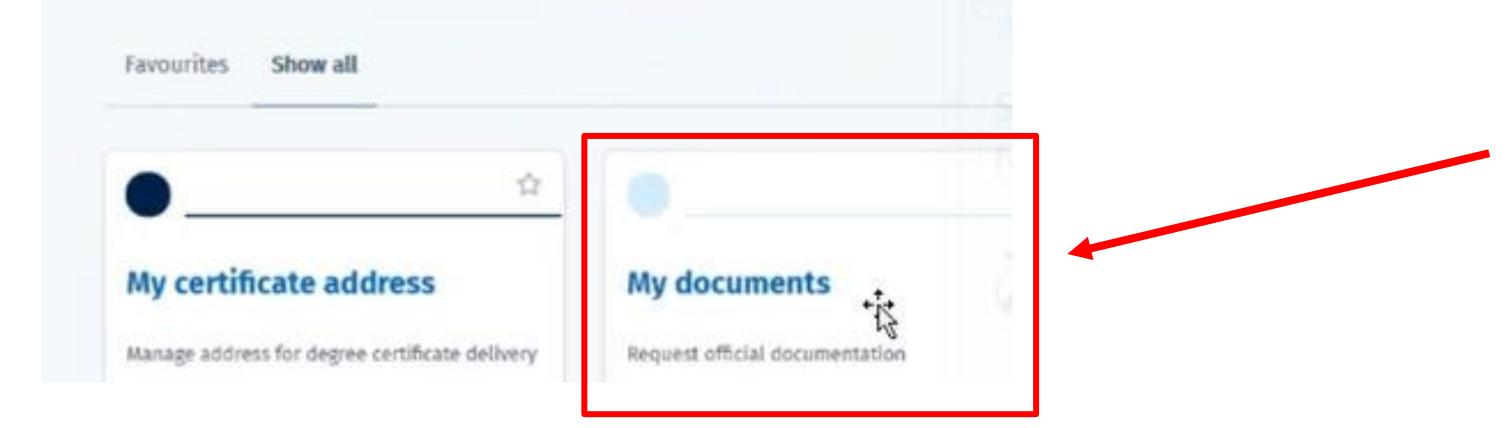
Imperial College London



2

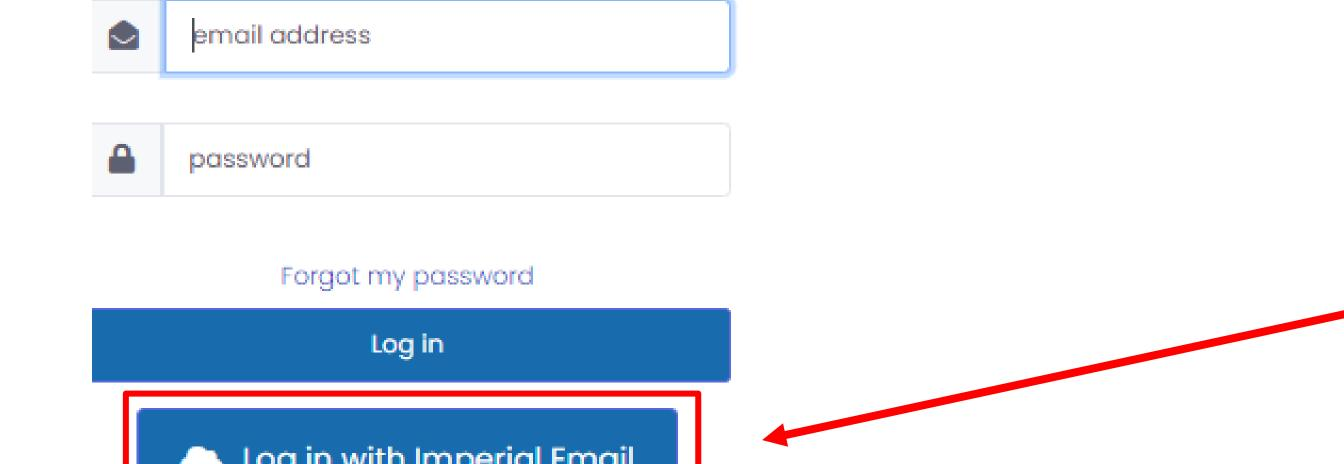
Welcome to My Imperial

My Imperial is the home for applications that support you with your work or study at Imperial.



If you have access to My **Imperial, log in, and click on the 'My documents' tile.**

Log in or Register or Transfer

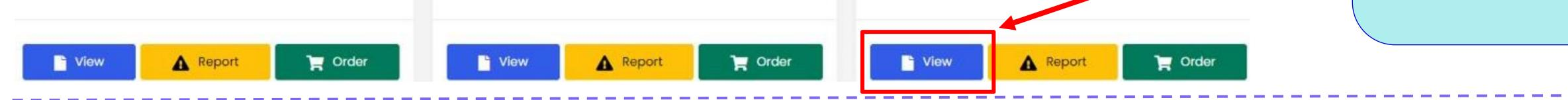


Click 'Log in with Imperial email' to directly access the **Student Portal.**



Justin Bieber - Bachelor of Science		Justin Bieber - Bachelor of Science	e -	Letter(s) for : Medical Biosciences			
Reference		Reference		Reference		Click 'View' on the document	
Enrolment Number		Enrolment Number		Enrolment Number		you want to view.	
Programme Title	Medical Biosciences	Programme Title	Medical Biosciences	Programme Title	Medical prosciences		

5



E-CERT Certificate	 Clinical Medicine Research (National Heart and Lung Institute))
E-CERT Certificate	Clinical Medicine Research (National Heart and Lung Institute))
E-DIPSUP Diploma Suppl	ment I - Clinical Medicine Research (National Heart and Lung Institute))
E-TRANS Transcript	I - Clinical Medicine Research (National Heart and Lung Institute))
Operation of the operation of the second	EX THE ADVISED AND ADVISED AN ADVISED AND ADVISED ADVISED AND ADVISED ADVISED AND ADVISED

Award documents open by default on the Certificate. Use the dropdown to select the transcript or cover letter.

Use the dropdown option to switch in between award documents.

Quick Reference Guide for Students

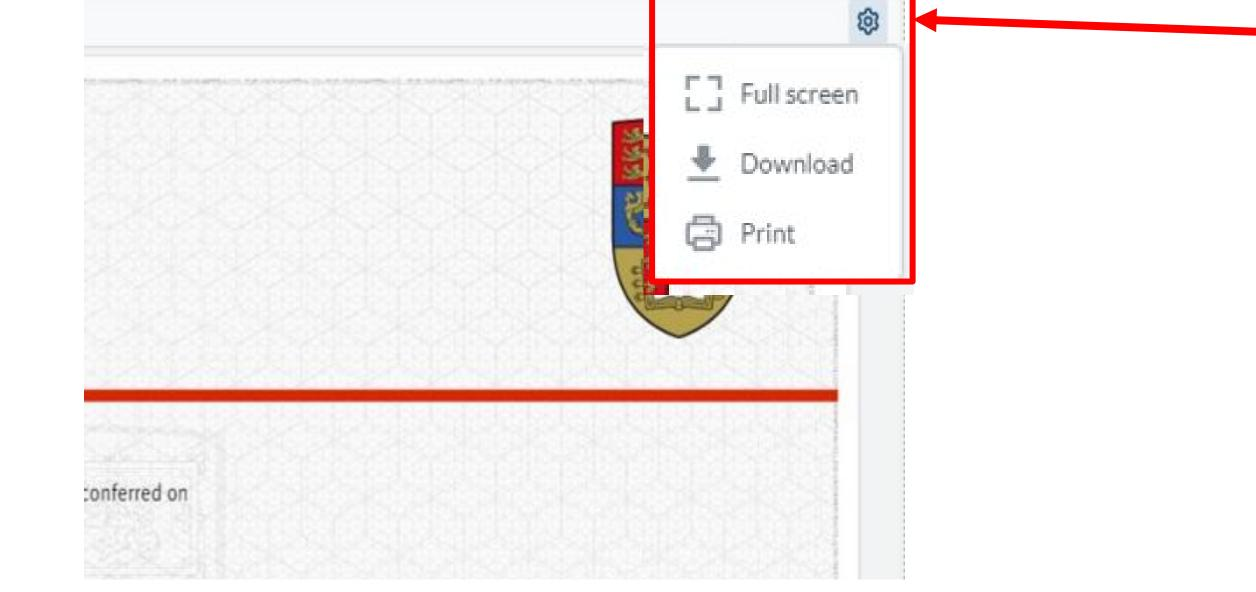
Accessing your official documents

This document is aimed at students currently enrolled at Imperial College London.

It will guide you through the process to access your official college documents, such as letters, transcripts, and certificates, or share a document with a third party.

How to download or print your documents:



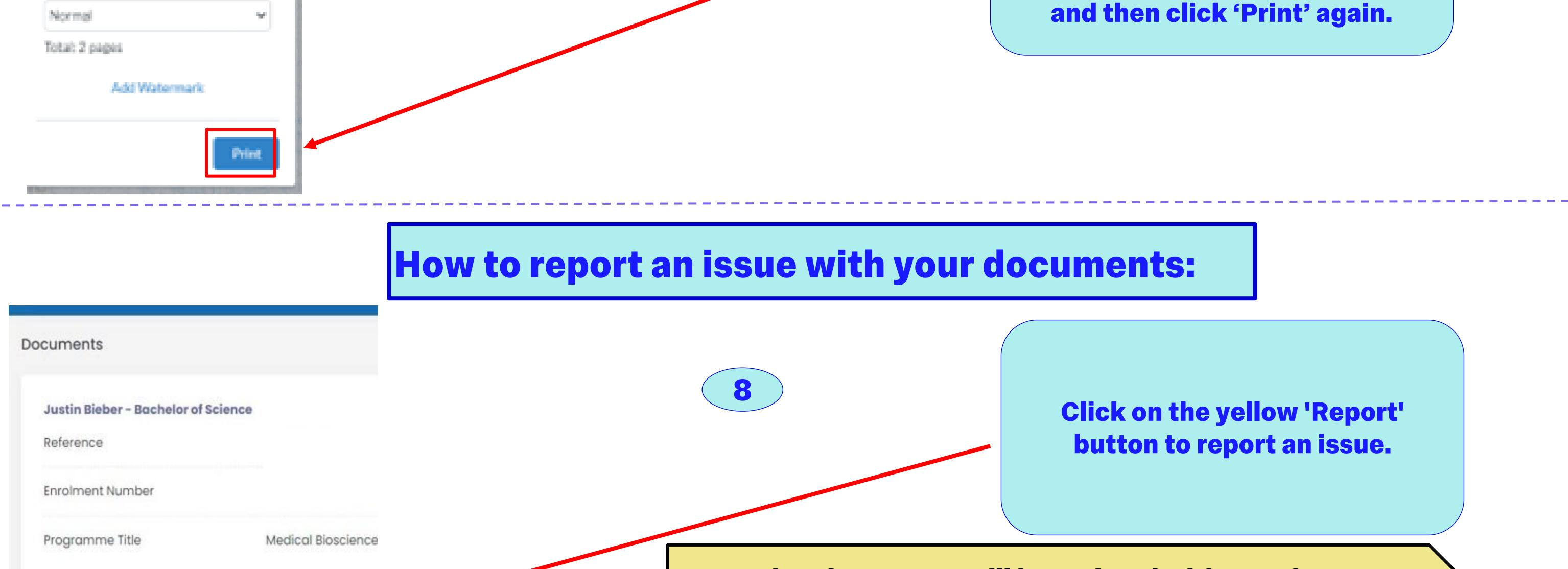


Click on the cog icon to 'Download' or 'Print'.

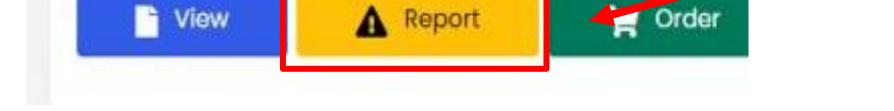
Some organisations will not accept this online version. In this situation you can share the documents with the third party. This is covered later in the guide.

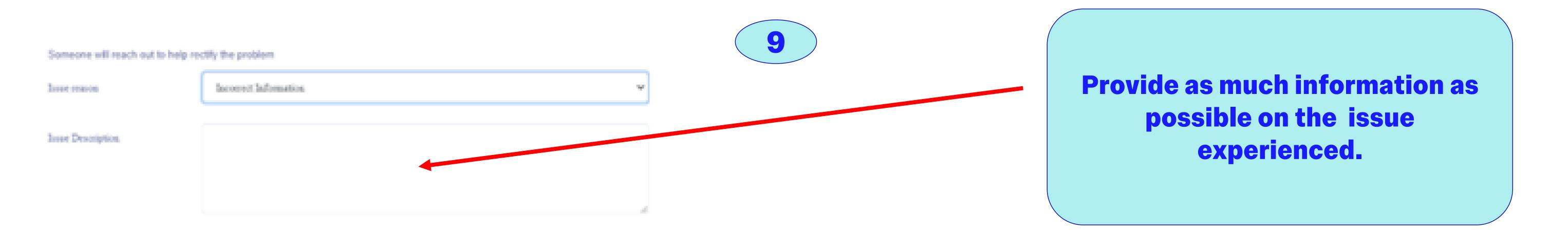
Pa	ges to print:
0	All
	Current Page
	Current View
	e.g. 3, 4-10
	Include comments
4	Include annotations
Pr	int Quality:

If a downloaded file causes any issues e.g. it is too large to upload then you can instead print to PDF. Select 'Print' on the cog menu



Note that documents will be updated with any changes made via My Imperial by 2pm the following working day. If documents have still not updated after this, please send an email to: <u>registry.systems@imperial.ac.uk</u>.





Quick Reference Guide for Students


Accessing your official documents

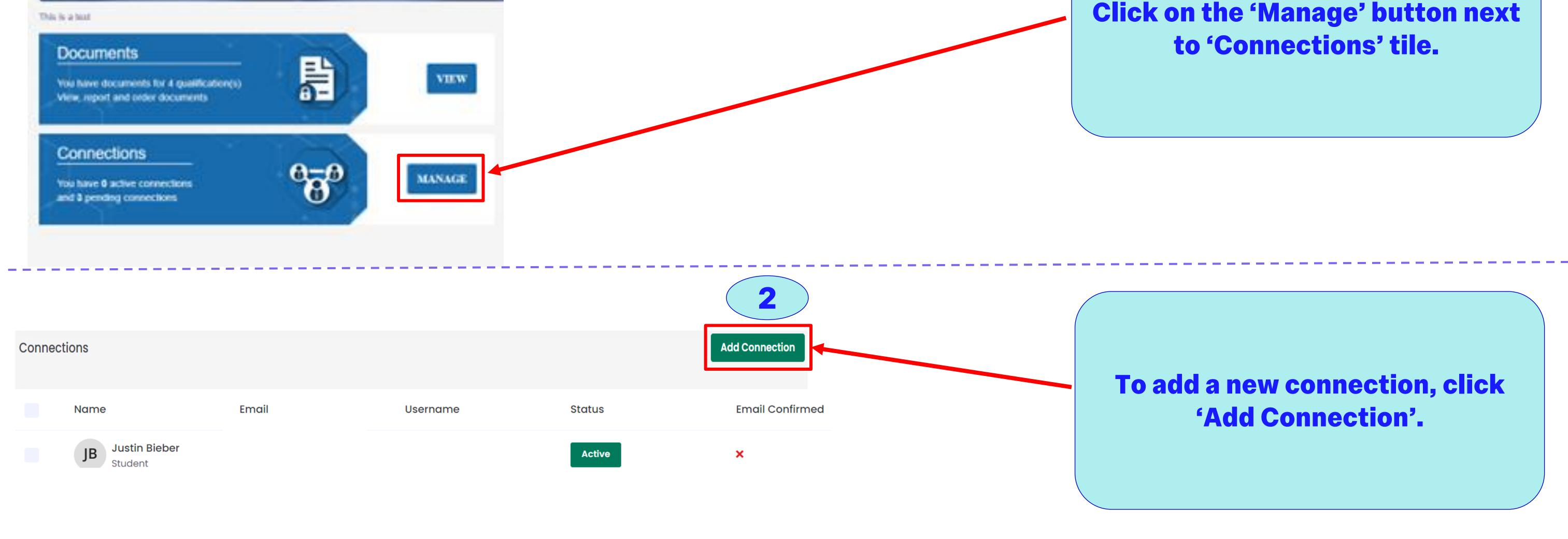
This document is aimed at students currently enrolled at Imperial College London.

It will guide you through the process to access your official college documents, such as letters, transcripts, and certificates, or share a document with a third party.

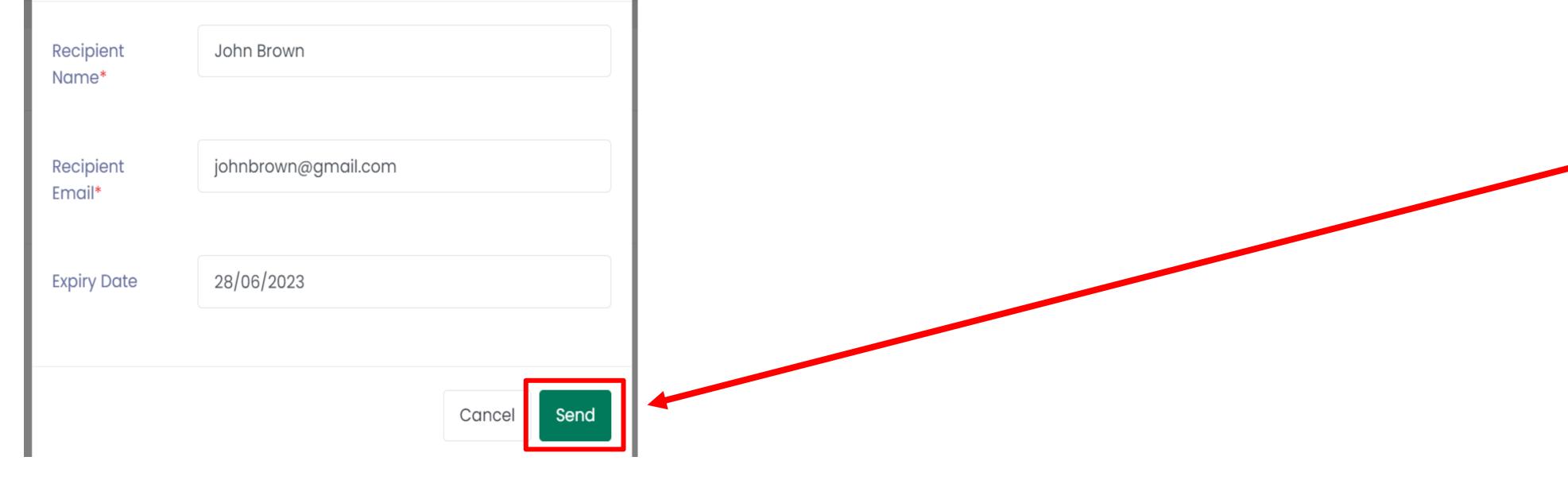
How to share your documents:

Welcome to the Imperial College London Student Portal









Fill in the person's name, email address and how long you wish them to have access to your documents and click 'Send'.

On the next screen, tick the documents that you wish the person to view and then click 'Share documents'.



4



Using the radio buttons under the 'Actions' section, you can edit the connection (documents shared, expiry date), delete it or resend an email.